

ZeroOutages Global Manager

v 1.1

Central Management System

WAN Management & Reporting



The ZeroOutages Global Management system is an easy to use tool for monitoring customer networks.

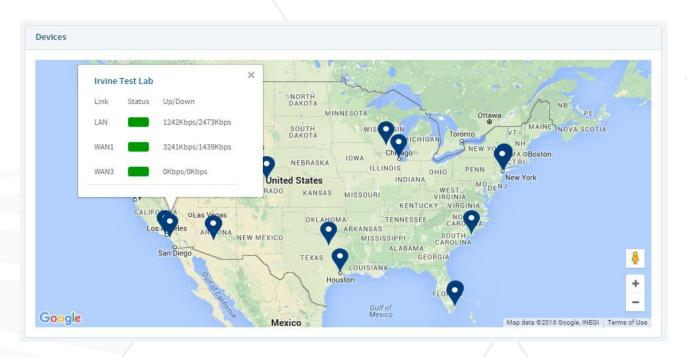
- ZOOM includes a host of tools to monitor WAN circuits, perform SLA test, and report on the score of the circuit.
- ZOOM automatically detects new custom installations and provides details onsite device reporting.
- ZOOM enables our partners and their customers to quickly see their entire WAN network, status, usage, and performance statistics.



Single Global View

How It Works: The **ZOOM** portal provides your customers with a single view for all of their deployed appliances.

Customers can quickly and easily track network issues, check on bandwidth usage and whether the provider is meeting their service level agreements.



Vivo WAN Monitoring

How It Works: The **Vivo** service performs over 10 different WAN circuit tests in order to determine the quality of the customers connection to the Internet.

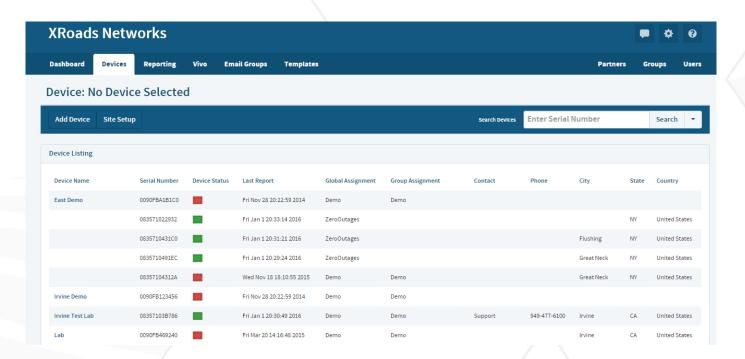
Vivo then uses an algorithm in order to score the circuit and determine how well it is performing. If the circuit is under-performing credits may be issued.

vo Testing												
	Vivo Admin	Node Address	Status	Score	Туре	RRT Last	RRT AVG	RRT MAX	RRT MIN	24 Hr Loss	Last Outage (PST)	Last TurnUp (PST)
	1032	64.79.224.58		NA%	Basic	52.457ms	77ms	78ms	76ms	096	4:25:39,2015-12-27	4:30:39,2015-12-27
	1012	99.182.12.30		NA%	Basic	ms	ms	ms	ms	096	NONE	
	1035	96.88.247.61		NA%	Basic	95.459ms	94ms	99ms	88ms	096	3:05:45,2015-12-18	3:10:45,2015-12-18
Sateway	1005	72.211.221.193		100%	Sonar	9.836ms	9ms	10ms	9ms	096	9:15:05,2015-12-20	9:20:05,2015-12-20
	1021	173.68.200.164		NA%	Basic	81.941ms	81ms	84ms	80ms	096	13:45:13,2015-12-30	9:15:13,2015-12-30
	1022	23.246.116.46		NA%	Basic	110.712ms	110ms	116ms	105ms	096	21:00:15,2015-12-27	21:05:15,2015-12-27
Irvine TEST	1001	98.164.238.115		85%	Sonar	11.801ms	10ms	12ms	9ms	096	10:35:03,2015-10-11	
	1038	96.233.133.89		NA%	Basic	ms	ms	ms	ms	096	NONE	
	1024	74.92.135.225		NA%	Basic	86.742ms	85ms	86ms	85ms	096	NONE	
	1025	68.50.60.244		NA%	Basic	89.741ms	88ms	89ms	87ms	096	12:55:23,2015-12-23	13:00:26,2015-12-23
	1027	173.8.22.177		NA%	Basic	86.312ms	86ms	86ms	85ms	096	20:50:29,2015-12-25	20:55:29,2015-12-25
	1023	50.253.15.250		NA%	Basic	95.297ms	92ms	97ms	89ms	096	4:20:22,2015-12-18	5:15:21,2015-12-18
	1029	162.17.202.10		NA%	Basic	83.952ms	83ms	84ms	83ms	096	13:55:37,2015-12-31	14:00:37,2015-12-31

Automated Device Reporting

How It Works: When a new customer is turned up with an onsite ZeroOutages appliance, the appliance will automatically report back to the ZOOM portal.

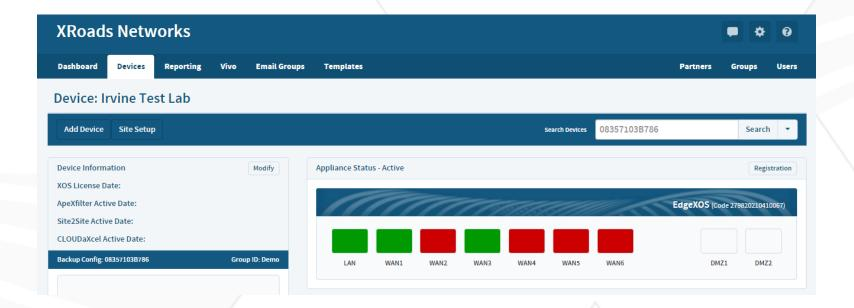
The appliance will provide detailed network reporting information which the customer can monitor.



WAN Circuit Speed Tests

How It Works: The **ZOOM** portal can perform speed tests after-hours with our onsite device in order to obtain relative throughput performance for a customer.

This testing is used to help determine the cause if a customer is having a problem with their Internet link.



Bandwidth Usage Reporting

How It Works: Customers can quickly view how much bandwidth they are using and which applications are using the most bandwidth.

Bandwidth usage can be viewed over time (day, week, month, year) in order to determine when to upgrade.



Detailed Network Information

How It Works: Customers can see exactly how the onsite WAN gateway appliance is configured and see how each link is being utilized, status of Site2Site tunnels, etc.

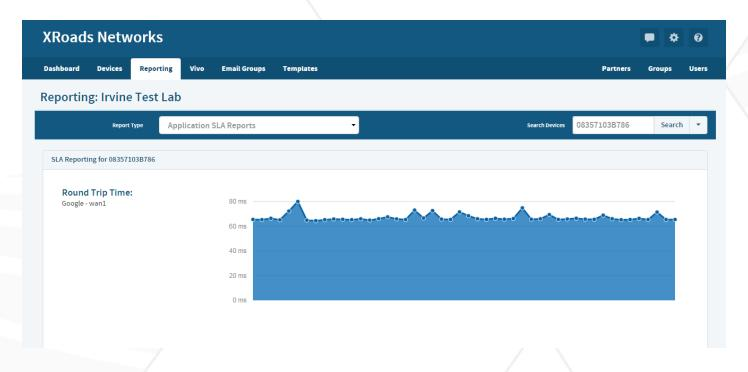
Customers can request changes to the gateway appliance based on the configuration displayed in the ZOOM portal.

Interfaces Ov	erview/									
		MAC Address		IP Address	Status	Mode		Rx(Kbps)	Tx(Kbp	ps) ISP Name
LAN Interface		08-35-71-02-29-32		206.22.199.137	UP	Static/Br	ridge	2628	4839	
WAN Interface One		08-35-71-02-29-33		72.89.70.110	UP	NAT	NAT		749	
WAN Interface Two		08-35-71-02-29-34		23.246.126.210	UP	NAT	NAT		789	
WAN Interface Three		08-35-71-02-29-35			DOWN	OWN NAT		0	0	
Tunnel Inforr	mation									
Tunnel Name	Status	Hub/Client	State	Last Outage (PST)	RRT Avg	RRT Max	RRT Min	Pkt Loss	Speed	Last Test (PST)
	Active	Client		Wed Dec 30 19:24:44 2015	8 ms	9 ms	7 ms	96		Fri Jan 1 01:10:12 2016
	Active	Client		Wed Dec 30 19:24:44 2015	32 ms	37 ms	27 ms	96		Fri Jan 1 01:10:23 2016
	Active	Client		Wed Dec 30 19:24:44 2015	14 ms	16 ms	11 ms	96		Fri Jan 1 01:10:34 2016
	Active	Client		Wed Dec 30 19:24:44 2015	46 ms	58 ms	34 ms	96		Fri Jan 1 01:10:45 2016

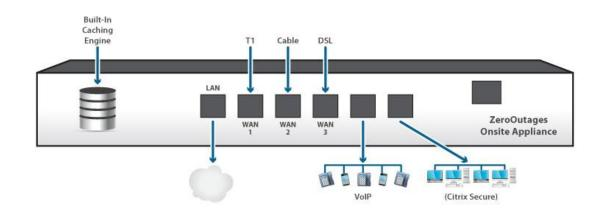
Real-Time SLA Reporting

How It Works: Each onsite WAN gateway appliance can perform application specific SLA testing, i.e. they can test to a specific cloud service, website, or server.

This testing data is then sent back to the ZOOM portal for customers to view under the Reporting tab.



ZeroOutages Onsite WAN Gateway



The ZeroOutages Active/Failover and Site2Site services are deployed with using our WAN gateway appliances.

These platforms integrate with our ZOOM portal so that all of the detailed reporting information collected by the appliance is sent to the portal. This information can then be viewed by our partners and their customers.

ZOOM Improves Quality

ZeroOutages ZOOM portal provides our partners and their customers the tools needed to better understand their WAN deployments and provide a comprehensive solution for WAN management.



"Comprehensive WAN management and monitoring."

When ZeroOutages is deployed with our onsite WAN gateway appliances, our customers can receive detailed network reporting, usage monitoring, SLA performance metrics, and application availability alerts... all in real-time 24 hours a day.





Contact your ZeroOutages representative or visit our website, http://www.zerooutages.com, for more information or to begin an evaluation.